Planning and Optimization

B7. Symbolic Search: Binary Decision Diagrams

Malte Helmert and Thomas Keller

Universität Basel

October 14, 2019

M. Helmert, T. Keller (Universität Basel)

Planning and Optimization

October 14, 2019

Planning and Optimization

October 14, 2019 — B7. Symbolic Search: Binary Decision Diagrams

B7.1 Motivation

B7.2 Data Structures for State Sets

B7.3 Binary Decision Diagrams

B7.4 BDDs as Canonical Representations

B7.5 Summary

M. Helmert, T. Keller (Universität Basel)

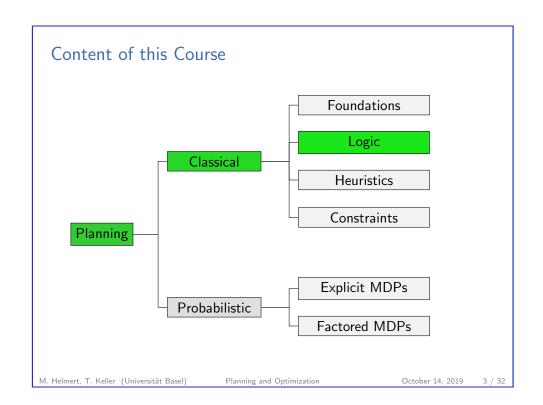
Planning and Optimization

October 14, 2019

B7. Symbolic Search: Binary Decision Diagrams

Motivation

B7.1 Motivation



M. Helmert, T. Keller (Universität Basel)

Planning and Optimization

B7. Symbolic Search: Binary Decision Diagrams

Motivation

Symbolic Search Planning: Basic Ideas

- come up with a good data structure for sets of states
- ► hope: (at least some) exponentially large state sets can be represented as polynomial-size data structures
- simulate a standard search algorithm like
 breadth-first search using these set representations

M. Helmert, T. Keller (Universität Basel)

Planning and Optimization

October 14, 2019

5 / 32

tober 14, 2019 5 /

B7. Symbolic Search: Binary Decision Diagrams

Data Structures for State Sets

B7 2 Data Structures for State Sets

```
B7. Symbolic Search: Binary Decision Diagrams
```

Motivation

Symbolic Breadth-First Progression Search

```
Symbolic Breadth-First Progression Search

def bfs-progression(V, I, O, \gamma):

goal\_states := models(\gamma)

reached_0 := \{I\}

i := 0

loop:

if reached_i \cap goal\_states \neq \emptyset:

return solution found

reached_{i+1} := reached_i \cup apply(reached_i, O)

if reached_{i+1} = reached_i:

return no solution exists

i := i + 1

\Rightarrow If we can implement operations models, \{I\}, \cap, \neq \emptyset, \cup, apply and = efficiently, this is a reasonable algorithm.
```

B7. Symbolic Search: Binary Decision Diagrams

M. Helmert, T. Keller (Universität Basel)

Data Structures for State Sets

October 14, 2019

Representing State Sets

We need to represent and manipulate state sets (again)!

- ► How about an explicit representation, like a hash table?
- ► And how about our good old friend, the formula?

M. Helmert, T. Keller (Universität Basel)

Planning and Optimization

Data Structures for State Sets

Time Complexity: Explicit Representations vs. Formulas

Let k be the number of state variables, |S| the number of states in S and ||S|| the size of the representation of S.

	Hash table	Formula
<i>s</i> ∈ <i>S</i> ?	O(k)	O(S)
$S := S \cup \{s\}$	O(k)	O(k)
$S := S \setminus \{s\}$	O(k)	O(k)
$\mathcal{S} \cup \mathcal{S}'$	O(k S +k S')	O(1)
$S \cap S'$	O(k S +k S')	O(1)
$S \setminus S'$	O(k S +k S')	O(1)
<u>5</u>	$O(k2^k)$	O(1)
$\{s\mid s(v)=1\}$	$O(k2^k)$	O(1)
$S = \emptyset$?	O(1)	co-NP-complete
S = S'?	O(k S)	co-NP-complete
5	O(1)	#P-complete

M. Helmert, T. Keller (Universität Basel)

Planning and Optimization

October 14, 2019

9 / 32

B7. Symbolic Search: Binary Decision Diagrams

Data Structures for State Sets

Which Operations are Important?

- Explicit representations such as hash tables are unsuitable because their size grows linearly with the number of represented states.
- Formulas are very efficient for some operations, but not for other important operations needed by the breadth-first search algorithm.
 - Examples: $S \neq \emptyset$?, S = S'?

M. Helmert, T. Keller (Universität Basel)

Planning and Optimization

October 14, 2019

B7. Symbolic Search: Binary Decision Diagrams

Data Structures for State Sets

Canonical Representations

- ► One of the problems with formulas is that they allow many different representations for the same set.
 - ▶ For example, all unsatisfiable formulas represent \emptyset .

This makes equality tests expensive.

- ► We would like data structures with a canonical representation, i.e., with only one possible representation for every state set.
- Reduced ordered binary decision diagrams (BDDs) are an example of such a canonical representation.

B7. Symbolic Search: Binary Decision Diagrams

Data Structures for State Sets

Time Complexity: Formulas vs. BDDs

Let k be the number of state variables, |S| the number of states in S and ||S|| the size of the representation of S.

	Formula	BDD
<i>s</i> ∈ <i>S</i> ?	O(S)	O(k)
$S := S \cup \{s\}$	O(k)	O(k)
$S := S \setminus \{s\}$	O(k)	O(k)
$\mathcal{S} \cup \mathcal{S}'$	O(1)	$O(\ S\ \ S'\)$
$S\cap S'$	O(1)	$O(\ S\ \ S'\)$
$S\setminus S'$	O(1)	$O(\ S\ \ S'\)$
S	O(1)	$O(\ S\)$
$\{s\mid s(v)=1\}$	O(1)	O(1)
$S = \emptyset$?	co-NP-complete	O(1)
S = S'?	co-NP-complete	O(1)
<i>S</i>	#P-complete	$O(\ S\)$

Remark: Optimizations allow BDDs with complementation (\overline{S}) in constant time, but we will not discuss this here.

M. Helmert, T. Keller (Universität Basel)

Planning and Optimization

October 14, 2019 12 / 32

B7. Symbolic Search: Binary Decision Diagrams Binary Decision Diagrams


B7.3 Binary Decision Diagrams

M. Helmert, T. Keller (Universität Basel)

Planning and Optimization

October 14, 2019

October 14, 2019



B7. Symbolic Search: Binary Decision Diagrams

Binary Decision Diagrams

Binary Decision Diagrams: Definition

Definition (BDD)

Let V be a set of propositional variables.

A binary decision diagram (BDD) over V is a directed acyclic graph with labeled arcs and labeled vertices such that:

- ▶ There is exactly one node without incoming arcs.
- ▶ All sinks (nodes without outgoing arcs) are labeled 0 or 1.
- ▶ All other nodes are labeled with a variable $v \in V$ and have exactly two outgoing arcs, labeled 0 and 1.

B7. Symbolic Search: Binary Decision Diagrams

Binary Decision Diagrams

Binary Decision Diagrams: Terminology

BDD Terminology

- ▶ The node without incoming arcs is called the root.
- ► The labeling variable of an internal node is called the decision variable of the node.
- ▶ The nodes reached from node *n* via the arc labeled $i \in \{0,1\}$ is called the i-successor of n.
- ► The BDDs which only consist of a single sink are called the zero BDD and one BDD.

Observation: If B is a BDD and n is a node of B, then the subgraph induced by all nodes reachable from n is also a BDD.

► This BDD is called the BDD rooted at n.

M. Helmert, T. Keller (Universität Basel)

Planning and Optimization

October 14, 2019

16 / 32

BDD Semantics

Testing whether a BDD Includes a Variable Assignment

def bdd-includes(*B*: BDD, *I*: variable assignment):

Set n to the root of B.

while *n* is not a sink:

Set v to the decision variable of n.

Set n to the I(v)-successor of n.

return true if n is labeled 1, **false** if it is labeled 0.

Definition (Set Represented by a BDD)

Let B be a BDD over variables V.

The set represented by B, in symbols r(B), consists of all variable assignments $I:V \to \{0,1\}$ for which bdd-includes(B,I) returns true.

M. Helmert, T. Keller (Universität Basel)

Planning and Optimization

October 14, 2019

17 / 32

B7.4 BDDs as Canonical Representations

M. Helmert, T. Keller (Universität Basel)

Planning and Optimization

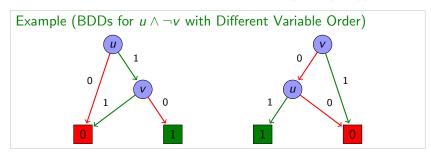
October 14, 2019

B7. Symbolic Search: Binary Decision Diagrams

BDDs as Canonical Representations

Ordered BDDs: Motivation

In general, BDDs are not a canonical representation for sets of valuations. Here is a simple counter-example ($V = \{u, v\}$):



Both BDDs represent the same state set, namely the singleton set $\{\{u\mapsto 1, v\mapsto 0\}\}.$

B7. Symbolic Search: Binary Decision Diagrams

B7. Symbolic Search: Binary Decision Diagrams

BDDs as Canonical Representations

Ordered BDDs: Definition

- ➤ As a first step towards a canonical representation, we now require that the set of variables is totally ordered by some ordering ≺.
- In particular, we will only use variables $v_1, v_2, v_3, ...$ and assume the ordering $v_i \prec v_i$ iff i < j.

Definition (Ordered BDD)

A BDD is ordered iff for each arc from a node with decision variable u to a node with decision variable v, we have $u \prec v$.

M. Helmert, T. Keller (Universität Basel)

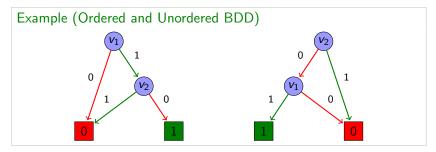
Planning and Optimization

October 14, 2019

M. Helmert, T. Keller (Universität Basel)

Planning and Optimization

Ordered BDDs: Example



The left BDD is ordered, the right one is not.

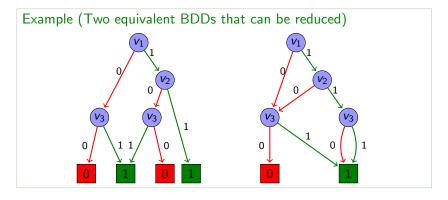
M. Helmert, T. Keller (Universität Basel)

Planning and Optimization

October 14, 2019

B7. Symbolic Search: Binary Decision Diagrams

Reduced Ordered BDDs: Are Ordered BDDs Canonical?



- ► Ordered BDDs are still not canonical: both ordered BDDs represent the same set.
- ▶ However, ordered BDDs can easily be made canonical.

M. Helmert, T. Keller (Universität Basel)

October 14, 2019

B7. Symbolic Search: Binary Decision Diagrams

BDDs as Canonical Representations

Reduced Ordered BDDs: Reductions (1)

There are two important operations on BDDs that do not change the set represented by it:

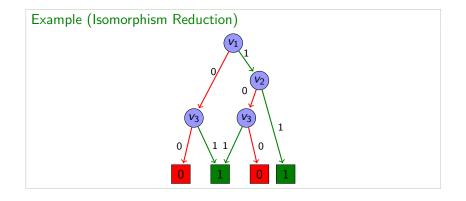
Definition (Isomorphism Reduction)


If the BDDs rooted at two different nodes n and n' are isomorphic, then all incoming arcs of n' can be redirected to n, and all BDD nodes unreachable from the root can be removed.


B7. Symbolic Search: Binary Decision Diagrams

BDDs as Canonical Representations

Reduced Ordered BDDs: Reductions (2)







Reduced Ordered BDDs: Reductions (3)

There are two important operations on BDDs that do not change the set represented by it:

Definition (Shannon Reduction)

If both outgoing arcs of an internal node n of a BDD lead to the same node m, then n can be removed from the BDD, with all incoming arcs of n going to m instead.

Reduced Ordered BDDs: Reductions (4)

Example (Shannon Reduction)

Wy

Wy

Wy

Wy

M. Helmert, T. Keller (Universität Basel)

Planning and Optimization

BDDs as Canonical Representations

(4)

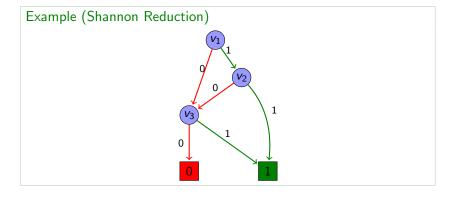
M. Helmert, T. Keller (Universität Basel)

B7. Symbolic Search: Binary Decision Diagrams

Planning and Optimization

October 14, 2019

BDDs as Canonical Representations



M. Helmert, T. Keller (Universität Basel)

Planning and Optimization

October 14, 2019

Planning and Optimization

October 14, 2019

30 / 32

B7. Symbolic Search: Binary Decision Diagrams

B7.5 Summary

B7. Symbolic Search: Binary Decision Diagrams

BDDs as Canonical Representations

Reduced Ordered BDDs: Definition

Definition (Reduced Ordered BDD)

An ordered BDD is reduced iff it does not admit any isomorphism reduction or Shannon reduction.

Theorem (Bryant 1986)

For every state set S and a fixed variable ordering, there exists exactly one reduced ordered BDD representing S.

Moreover, given any ordered BDD B, the equivalent reduced ordered BDD can be computed in linear time in the size of B.

→ Reduced ordered BDDs are the canonical representation we are looking for.

From now on, we simply say BDD for reduced ordered BDD.

M. Helmert, T. Keller (Universität Basel)

B7. Symbolic Search: Binary Decision Diagrams

Summary

- ► Symbolic search is based on the idea of performing a state-space search where many states are considered "at once" by operating on sets of states rather than individual states.
- ▶ Binary decision diagrams are a data structure to compactly represent and manipulate sets of variable assignments.
- ► Reduced ordered BDDs are a canonical representation of such sets.

M. Helmert, T. Keller (Universität Basel)

Planning and Optimization