Algorithms and Data Structures B6. Red-Black Trees

Gabriele Röger and Patrick Schnider

University of Basel

April 16/23, 2025

Algorithms and Data Structures April 16/23, 2025 — B6. Red-Black Trees

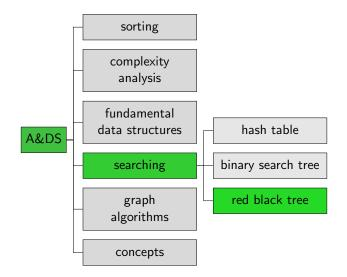
B6.1 Red-Black Trees

B6.2 Insertion (and Deletion)

B6.3 Summary

B6.1 Red-Black Trees

Content of the Course



Motivation

. . .

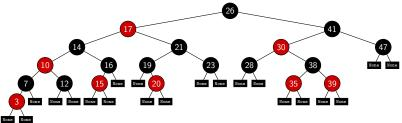
- Binary search trees can support many relevant operations in linear time in the height of the tree.
- But: Binary search trees can degenerate into chains, in which case the operations take linear time in the number n of elements (no better than with a linked list).
- Idea: Search-trees schemes that are in some form "balanced" and can guarantee running time O(log₂ n) in the worst case.
 - AVL trees: for every node, the height of the left and right subtree differs by at most 1.
 - B-trees: permit several keys and subtrees per node (e.g. special case: 2-3 tree).
 - Red-Black trees: use node colors to maintain an approximate balancing.

Red-Black Trees: Representation

- Use one extra bit per node, storing its color, which can be either red or black.
- Each node now contains attributes color, key, left, right and parent.

None Leaf Nodes

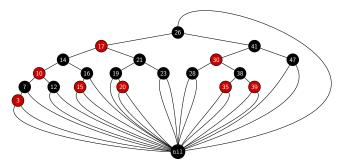
- Left, right and parent are None if there is no corresponding node.
- Because it is conceptionally and implementation-wise easier, we will represent them as actual node objects.
- These are then the leaves of the trees and the nodes holding the entries are inner nodes.



None Leaf Nodes: Sentinel

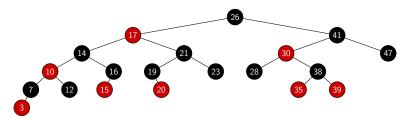
Instead of many leaf nodes, we use a single sentinel node nil.

- Implemented like a normal (black) node but used as child of many nodes.
- The sentinel also serves as parent of the root.
- Attributes for parent and children can take on arbitrary values.



Graphical Representation

On the slides, we omit the None leaf nodes/sentinel:



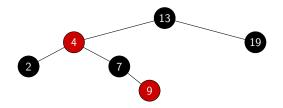
Red-Black Trees

Definition (Red-Black Tree)

A red-black tree is a binary search tree that satisfies the following red-black properties:

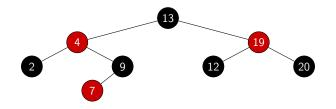
- Every node is either red or black.
- One root is black.
- Severy leaf (None node) is black.
- If a node is red, then both its children are black.
- For each node, all simple paths from the node to descendant leaves contain the same number of black nodes.

Quiz I: Is this a Red-Black Tree?



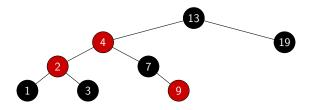
- Every node is either red or black.
- 2 The root is black.
- Severy leaf (None node) is black.
- If a node is red, then both its children are black.
- For each node, all simple paths from the node to descendant leaves contain the same number of black nodes.

Quiz II: Is this a Red-Black Tree?



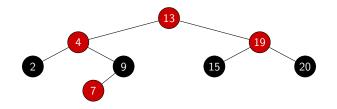
- Every node is either red or black.
- O The root is black.
- Severy leaf (None node) is black.
- If a node is red, then both its children are black.
- For each node, all simple paths from the node to descendant leaves contain the same number of black nodes.

Quiz III: Is this a Red-Black Tree?



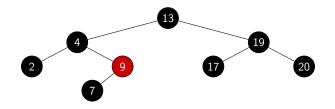
- Every node is either red or black.
- O The root is black.
- Severy leaf (None node) is black.
- If a node is red, then both its children are black.
- For each node, all simple paths from the node to descendant leaves contain the same number of black nodes.

Quiz IV: Is this a Red-Black Tree?



- Every node is either red or black.
- O The root is black.
- Severy leaf (None node) is black.
- If a node is red, then both its children are black.
- For each node, all simple paths from the node to descendant leaves contain the same number of black nodes.

Quiz V: Is this a Red-Black Tree?



- Every node is either red or black.
- O The root is black.
- Severy leaf (None node) is black.
- If a node is red, then both its children are black.
- For each node, all simple paths from the node to descendant leaves contain the same number of black nodes.

Height of Red-Black Tree

Theorem

A red-black tree with n inner nodes has height at most $2\log_2(n+1)$.

Proof

Let the black-height bh(x) of node x denote the number of black nodes on any simple path from, but not including, x down to a leaf.

We first show by induction on the height of x that the subtree rooted at any node x contains at least $2^{\mathrm{bh}(x)}-1$ inner nodes. .

Height of Red-Black Tree

Proof (continued). Height of x is 0: x is a leaf and the subtree rooted at x contains $2^{bh(x)} - 1 = 2^0 - 1 = 0$ inner nodes.

Inductive step: x has positive height.

Then x has two children. If a child is black, it contributes 1 to x's black-height but not to its own. If a child is red, then it contributes to neither x's black-height nor its own.

Therefore, each child has a black-height of bh(x) - 1 or bh(x). Since the height of the child is smaller than the one of x, by the inductive hypothesis the subtree rooted by each child has at least $2^{bh(x)-1} - 1$ inner nodes.

Thus, the subtree rooted by x contains at least $2(2^{bh(x)-1}-1) + 1 = 2^{bh(x)} - 1$ inner nodes.

. . .

Height of Red-Black Tree

Proof (continued).

We showed that that the subtree rooted at any node x contains at least $2^{bh(x)} - 1$ inner nodes.

Let *h* be the height of the tree. Since both children of a red node must be black, at least half of the nodes on any simple path from the root to a leaf (not including the root) must be black. Thus, the black-height of the root is at least h/2 and thus $n > 2^{h/2} - 1$.

Moving the 1 to the left-hand side and taking logarithms on both sides yields $\log_2(n+1) \ge h/2$, or $h \le 2\log_2(n+1)$.

Height of Red-Black Tree: Consequence

Theorem

A red-black tree with n inner nodes has height at most $2\log_2(n+1)$.

- The height of a red-black tree is in $O(\log_2 n)$.
- Red-black trees are binary search trees.
- On binary search trees, search(n, k), minimum(n), maximum(n), successor(n),predecessor(n) can run in time O(h) (cf. Ch. B5).
- We can use the same implementation for red-black trees, achieving running time O(log₂(n)) for all these queries.

B6.2 Insertion (and Deletion)

B6. Red-Black Trees

Modifying Red-Black Trees

We cannot simply use the insertion and deletion implementation from binary search trees (Why not?).



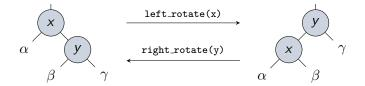
https://www.cs.usfca.edu/~galles/visualization/RedBlack.html

Insert (and delete) a number of keys into the red-black tree. What do you observe?



Rotation

- Inserting and deleting nodes as in binary search trees does not preserve the red-black property.
- Rotation is an operation that transforms the structure of the tree but preserves the binary-search-tree property.
- Two variants: left and right rotation.
- We use them to re-establish the red-black property during an insertion/deletion.



Left-Rotation

```
class RedBlackTree:
       def __init__(self):
2
           self.nil = Node(None, None, color=BLACK) # sentinel
3
           self.root = self.nil
4
5
       def left_rotate(self, x):
6
           y = x.right
7
                                                х
           x.right = y.left
8
           if y.left is not self.nil:
9
                                            \alpha
                                                               х
               y.left.parent = x
10
                                                ß
                                                            \alpha
           y.parent = x.parent
11
           if x.parent is self.nil: # x was root node
12
                self.root = y
13
           elif x is x.parent.left:
14
               x.parent.left = y
15
           else:
16
               x.parent.right = y
17
18
           y.left = x
19
           x.parent = y
```

Insertion

```
def insert(self, key, value):
1
           current = self.root
2
           parent = self.nil
3
           while current is not self.nil :
4
5
               parent = current
               if current.key > key:
6
                                                       Up to this point
                   current = current.left
\overline{7}
                                                       pretty much like
8
               else:
                   current = current.right
9
                                                       insert in binary
           node = Node(key, value, color=RED)
10
                                                       search tree
           node.parent = parent
11
           if parent is self.nil: # tree was empty
12
               self.root = node
13
14
           elif key < parent.key:
               parent.left = node
15
                                                           What red-black
           else:
16
               parent.right = node
17
                                                           properties can be
18
           node.left = self.nil # explicit leaf nodes
                                                           violated before the
           node.right = self.nil
19
                                                           fixup?
20
           self.fixup(node)
```

Reminder: Red-Black Trees

Definition (Red-Black Tree)

A red-black tree is a binary search tree that satisfies the following red-black properties:

- Every node is either red or black.
- The root is black.
- Severy leaf (None node) is black.
- If a node is red, then both its children are black.
- For each node, all simple paths from the node to descendant leaves contain the same number of black nodes.

What could be violated before the fixup? Only 2 or 4!

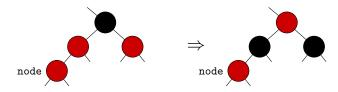
Property 2 is easy to re-establish: Just color the root black. For property 4, distinguish three cases...

Fixup: Case 1

Potential problem: node and its parent are both red (the only violation of red-black property 4).

Case 1: The uncle (parent's sibling) of node is red.

- ▶ The grandparent of node cannot be red (by property 4).
- Idea: Make grandparent red and parent and uncle black.
- Afterwards: Need to fixup grandparent (its parent could be red).

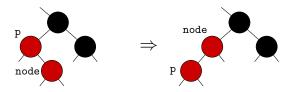


Fixup: Case 2

[Suppose node's parent is a left child.]

Case 2: The uncle of node is black and node is a right child.

- Perform a left-rotation on the parent.
- Now the red previous parent is the left child of the red node.
- This constellation corresponds to case 3 (with the previous parent in the role of the red child node) and is resolved the same way (next slide).

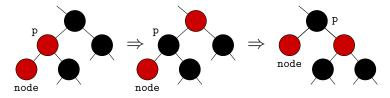


Fixup: Case 3

[Suppose node's parent is a left child.]

Case 3: The uncle of node is black and node is a left child.

- Make parent black and grandparent red.
- > Afterwards, perform a right-rotation on the grandparent.



Insertion: Fixup

```
1
        def fixup(self, node):
 2
            while node.parent.color == RED:
 3
                grandparent = node.parent.parent
 4
                if node.parent is grandparent.left:
 5
                    uncle = grandparent.right
 6
                    if uncle.color == RED:
 7
                         node.parent.color = BLACK
 8
                         uncle.color = BLACK
                                                       Case 1
 9
                         grandparent.color = RED
10
                         node = grandparent
11
                    else:
12
                         if node is node.parent.right:
13
                             node = node.parent
                                                        Case 2
                             self.left_rotate(node)
14
15
                         node.parent.color = BLACK
                         node.parent.parent.color = RED
                                                           Case 3
16
17
                         self.right_rotate(grandparent)
18
                else:
. . .
                     # symmetric cases 1-3, where parent is
. . .
                                                             Running time: O(h)
                     # not the left child (cf. notebook).
. . .
                                                             (h tree height)
33
            self.root.color = BLACK
```

Insertion (and Deletion)

B6. Red-Black Trees

Insertion: Running Time

```
1
       def insert(self, key, value):
           current = self.root
2
3
           parent = self.nil
           while current is not self.nil:
4
                parent = current
5
6
                if current.key > key:
                                                          Running time:
                    current = current.left
\overline{7}
8
                else:
                                                           O(h)
9
                    current = current.right
                                                          (h tree height)
           node = Node(key, value, color=RED)
10
           node.parent = parent
11
           if parent is self.nil: # tree was empty
12
                self.root = node
13
           elif key < parent.key:</pre>
14
15
                parent.left = node
16
           else:
17
                parent.right = node
18
           node.left = self.nil # explicit leaf nodes
19
           node.right = self.nil
20
           self.fixup(node)
```

Deletion

- Deleting a node from a red-black tree is more complicated than inserting a node.
- We do not cover the details in this course.
- Deletion from a tree with n nodes is possible in time O(log₂ n).

B6.3 Summary

Summary

- Red-black trees are a special kind of binary search trees that are approximately balanced.
- The height of a red-black tree with *n* nodes is $O(\log_2 n)$.
- Consequently, the query operations only take logarithmic time in the size of the tree.
- The same is true for insertion and deletion.